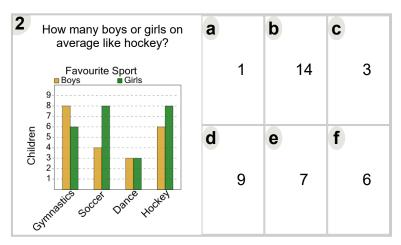
Name:	
-------	--



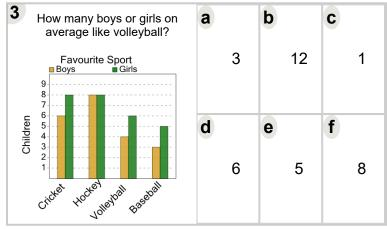
Math worksheet on 'Graphing - Bar Graph (Double) - Average at Point (Level 2)'. Part of a broader unit on 'Data and Graphs (Mins, Max, Averages) - Practice'

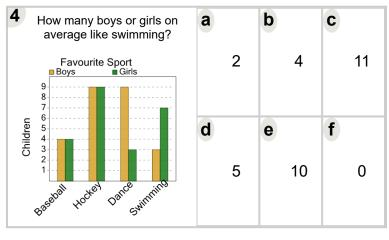
Learn online:

app.mobius.academy/math/units/data graphing sums and averages practice/

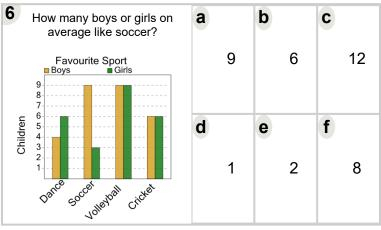


How many boys or girls on average like gymnastics?	а	b	C
Favourite Sport Boys Girls 9 8 7	8	0	3
La Synthagita Basaball Cricket Dance	d 5	e 12	f 2
CALL So O			





How many boys or girls on average like swimming?	а	b	C
Favourite Sport Boys Girls 9 8 7	4	10	1
Vole hall Football Swithing Dance	d 11	e 2	



7 How many boys or girls on average like football?	а	b	C
Favourite Sport Boys Girls 9	7	1	10
Swinning Dance Basetal Routial	d 6	e 5	f 0