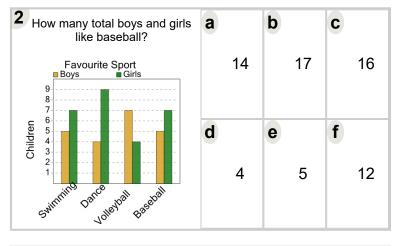
Name:			



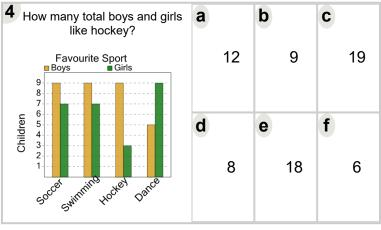
Math worksheet on 'Graphing - Bar Graph (Double) -Total at Point (Level 2)'. Part of a broader unit on 'Data and Graphs - Advanced'

Learn online: app.mobius.academy/math/units/data_graphing_advanced/

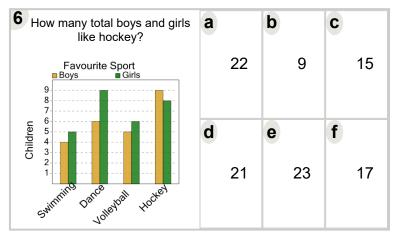
How many total boys and girls like baseball?	а	40	b	0	C	44
Favourite Sport Boys Girls 9		18		9		11
DEL 4	d	5	е	13	f	4
Societ Switthing Cicker Baseball						



How many total boys and girls like soccer?	а		b		C	
Favourite Sport Boys Girls 9 8		10		7		6
Control Cicker Society	d	15	е	14	f	5



How many total boys and girls like soccer?	а	b	C
Favourite Sport Boys Girls 9 8 7	9	7	17
Swinning Social Social Social	d 11	e 16	f 5



7 How many total boys and girls like swimming?	а		b	C
Favourite Sport Boys Girls 9 8 7		11	14	6
Volley Dall Switching Cricket Dance	d	9	e 21	f 8