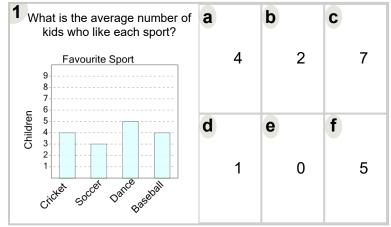
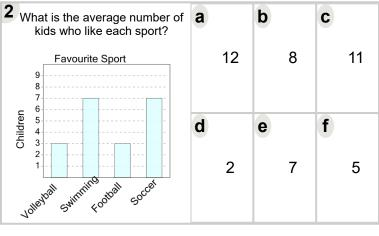


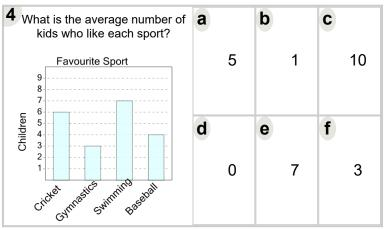
Math worksheet on 'Graphing - Bar Graph (Single) - Average of Series (Level 2)'. Part of a broader unit on 'Data and Graphs - Practice'

Learn online: app.mobius.academy/math/units/data_graphing_practice/

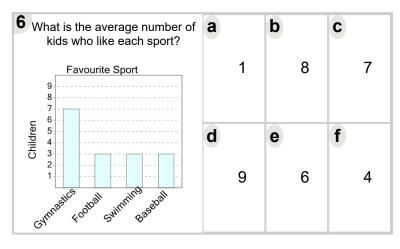




What is the average number of kids who like each sport?	a	b	C
Favourite Sport 9 8 7 6	1	5	12
Swirming Cicker Hockey	d 6	e 0	f 8



5 _W	hat is the average number of kids who like each sport?	а		b		C	
Favourite Sport 9 8 7 6 5 4 3 2 1 Soccet Smirming Cicked Football	9 8 7		7		14		4
	d	15	е	13	f	8	



What is the average number of kids who like each sport?	а	b	C
Favourite Sport 9 8 7	6	12	5
Football Churchagites Dance Day	d 2	e 4	f 11